
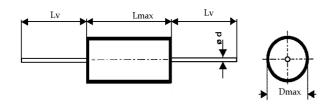


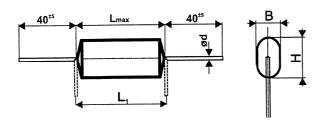
Elektronické součástky CZ, a.s.

KPI 348AH CAPACITORS FOR AC & PULSE APPLICATIONS



Informative photo





Flat construction on request available

C _R [μF]*	Dimensions +1[mm]				
14	D	L	Lv	$ESR[m\Omega]$	dU/dt [V/us]
0,68	38	42	40	3,5	2000

^{*}Other Capacity on request

Construction:

Metal foil electrodes, polypropylene film dielectric, Non-inductive, self-healing construction, Lv: tinned cooper wire d: 0,8 or 1mm, 40mm

AC applications with high peak and RMS current loading, high pulse loading, High dU/dt snubber applications.

Technical data

Rated voltage U_R: 1600DC

Rated voltage is the max. DC or peak voltage, for which the capacitor is designed. If the capacitor works with the DC and also super-imposed AC voltage UAC, the sum of DC and the amplitude of AC must not exceed the UR

Max permissible AC voltage: 860Vac

If the working frequency is higher, the permissible AC voltage must be decreased, not to exceed the max. loss power of the capacitor.

Rated capacitance: 0,68µF

Tolerance: $\pm 20\%$, $\pm 10\%$, $\pm 5\%$, other Tol. on request Dissipation factor Tgδ: < 0,0006 at 1kHz and +25°C

ESR: at 100kHz and+25°C - see Table

Insulation resistance R_{Is}: 30 000/C [MΩ, uF] at +25°C Operating temperature range:

The highest permissible capacitor temperature at the hottest point of the case must not exceed +70°C. Max . permitted dissipation power of the capacitor: depend on the construction of the circuit and the cooling conditions of the capacitor

Test voltage between terminals: 2000VDC, 10sec. at +25°C, All capacitors are tested by the routine test by the producer

Protection against Over-voltages:

The capacitors are self-healing and regenerate themselves after occasional breakdowns. The capacitor remains fully functional after the breakdown.

Permitted Over voltages in working conditions:

1,1 x U_R max. 10% of the service period If the Over voltages exceed the permissible values above, the capacitor might have been destroyed.

Test voltage between terminals and case:

3000VDC, 1min. at +25°C

Max. repetitive rate of voltage rise dU/dt:

at U_R and +25°C - see Table

Max. peak current I_p : $< C_R x dU/dt$

Related standards: EN 60384-1 and EN 60384-17

Marking for purchase ordering: KPI348AH 0,68µF±5% 1600V DC

Warning! The manufacturer is not responsible for any damages, caused by the improper installation and application. Before using the capacitor in any application, pleas, read carefully this technical datasheet.