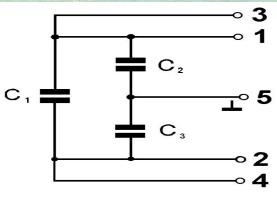


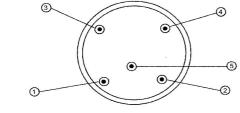
Elektronické součástky CZ, a.s.

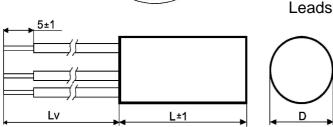
Radiointerference suppression capacitors

C259M









C _X +2xC _Y *	Dimensions +1[mm]			
	D	L	Lv**	
0,05uF + 2x2,5nF	18	24	300	
0,22uF + 2x2,5nF	18	30	300	

^{*}Other capacity on request

Construction:

The suppression-component consist of X capacitor and two Y capacitors. There are polypropylene film capacitors, noninductive type, self – healing,

encapsuled in round plastic case, epoxy resin sealed, UL 94 V-0

The leads: insulated tined wire or insulated stranded wire. **Colour of leads:** 1-3 black, 2-4 blue, 5 green-yellow Other collour of leads on request

Reference standards:

IEC 60384-14/2, EN 132400

International cerificate:

IECEE-CB certificate CZ-1408and CZ-738

CZ national certificate: ESČ Rated voltage: 250 V50/60 Hz

Rated capacity X: 0,05÷0,22 uF Other Capacity on request

Rated capacity Y: 2x2,5nF Other Capacity on request

Tolerances: $\pm 20\%$ (M) $\pm 10\%$ (K)

Class: X2Y2

Climatic category: 25/85/21

Temperature range: -25°C ÷ +85°C

Dielectric loss at 1 kHz: 0,001 Insulation resistance:

Ris > $10~000M\Omega$ at 20° C,

Um= 100 VDC after 1 min charging

Test voltage between the leads:

the capacitors are tested in accordance to

IEC 60384-14/2nd ed.

Test voltage between the connected leads and the surface of the box: $3000V/50Hz\ 1$ min.

Marking for purchase ordering:

C259M 0,22uF + 2x 2,5nF 250VAC

Warning! The manufacturer is not responsible for any damages, caused by the improper installation and application. Before using the capacitor in any application, pleas, read carefully this technical data-sheet.



^{**} Other Lv on request